





## **FUND PORTFOLIO REPORT**

As at April 30, 2024

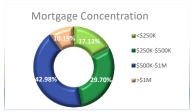
Issuer	Ginkgo Mortgage Investment Corporation Lic# 12157
Inception Date	November 30, 2011
Fund Manager	Sage Mortgage Management Inc. Lic# 13209
Auditor	McGovern Hurley CPA LLP

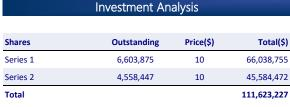
Management Fee	1.50% per annum
Unit Price	\$10.00 per share
Investment Plan	Cash and eligible for RRSP, TFSA, etc
Distributions	Monthly, 15th of each month

Our mission: To preserve investors' capital while delivering superior returns from mortgage investments with a steady stream of income to all stakeholders.

## Mortgage Portfolio Analysis

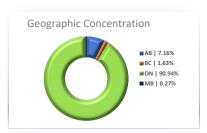
## \$163,413,632

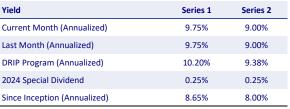




100% of Investor requests for redemptions have been accomodated

Average Lending Rate





Total dividends paid since inception \$49,755,733





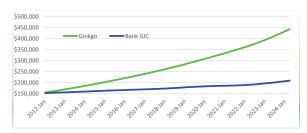


If you invested \$150,000 since inception, your current balance would be:

\$442,715

## Portfolio Diversification

Residential/Commercial Ratio	1st/Non-1st Mortgages Ratio
lumber of Over 90 Day Delinquent Loans	8
argest Loan as % of Authorized Loans	1.01%
verage Loan Size	\$346,215
lumber of Loans	472



## E & O.E.

The information contained in this material is not intended as a recommendation, please consult your investment advisors. Said material are subject to change without notice and is provided in good faith but without legal responsibility. Past performance is not necessarily indicative of future results.

