



Fund Overview

CanFirst IncomePlus Real Estate Fund (CIPREF) is an open-end fund that invests in core and core-plus private real estate opportunities across Canada, targeting an annual net total return of 9-11%.

About CanFirst

CanFirst was founded in 2002 and is an industry leader in commercial real estate. CanFirst employs a disciplined investment strategy and co-invests with both institutional and private high net worth partners. CanFirst has raised over \$1B in equity and has completed over 18M square feet of real estate transactions.

Fund Details

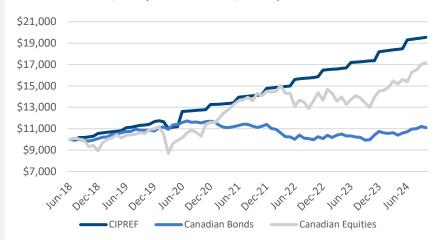
r arra Details	
Inception Date	June 20, 2018
NAV	\$14.88 ¹
Total Assets	\$208.0M
Total Equity	\$113.1M
Leverage Ratio	45.6% ²
Number of Holdings	10
Gross Leasable Area	1,141,745 sf
Currency	CAD
Dist. Frequency	Quarterly
Current Dist. Rate	3.8%3
Current Dist.	\$0.1414
Management Fee	0.80% - 1.00%
Minimum Initial	\$100,000
Min. Additional	\$25,000
DRIP	Yes
Structure ⁵	LP

Monthly Commentary

- The Fund has increased the annual distribution per unit by 5.00% and paid its Q3 2024 distribution in full
- The Fund's buildings remain 100% occupied, with no vacancy and 100% rent collection since inception
- Over \$3.3 billion in potential deals have been reviewed year-todate, with 8 letters of intent submitted

Fund Performance⁶

Growth of \$10,000 (since June 30, 2018)



Performance⁶

YTD	1 Mth	3 Mth	1 Yr	3 Yr	5 Yr	S.I.
7.4%	0.3%	0.9%	12.8%	11.4%	11.5%	11.1%



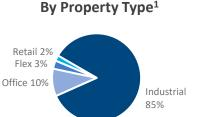


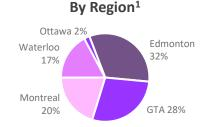
CanFirst IncomePlus Real Estate Fund

As at October 31, 2024

Portfolio Details

Property	City	Tenant	Property Type	GLA (sf)	Lease Term (y)
16104 & 16231 121A Ave NW	Edmonton, AB	Loblaws	Industrial	364,912	9.09
505 Industrial Drive	Milton, ON	Foot Locker Canada	Industrial	258,960	1.54
400 Rue Marie-Curie	Vaudreuil-Dorion, QC	Nu-B	Industrial	161,115	11.17
700 Jamieson Parkway	Cambridge, ON	Allianz Global Assistance	Office	111,242	9.48
485 Southgate Drive	Guelph, ON	Clark Roller & Rubber	Industrial	83,807	6.44
230 Signet Drive	North York, ON	Belmont Meat Products	Industrial	48,816	3.42
4700 Thibault Avenue	Saint-Hubert, QC	Trolec	Industrial	36,560	7.50
16771-81 Sainte-Marie Road	Kirkland, QC	Reflex Photonics	Flex	34,335	2.92
8141 Campeau Drive	Kanata, ON	Staples	Retail	25,498	5.25
1676 Britannia Road East	Mississauga, ON	Britannia Rubber Mfg.	Industrial	16,500	6.44





Portfolio Characteristics	
Number of Properties	10
Occupancy Rate	100%
Gross Leasable Area (sf)	1,141,745
Total Site Area (acres)	69.9
Weight Average Lease Term (y)	6.9

¹Percentages based on gross leasable area and may not add to 100% due to rounding.

Fund Codes & Fees

Fund	Minimum (aggregate)	Management Fee	Fund Code
CIPREF Class A2	\$100,000 (\$25,000 via fundserv)	1.00%	RBS1120
CIPREF Class I1	\$1,000,000	0.90%	RBS1130
CIPREF Class I2	\$5,000,000	0.80%	RBS1140
CIPREF Private Income Trust (RRSP) Class A2	\$100,000 (\$25,000 via fundserv)	1.00%	RBS1150

Investor Relations

Paul Braun Chairman CanFirst Capital Management pbraun@canfirst.com 416-924-9432

Allan Perez Chief Executive Officer CanFirst Capital Management aperez@canfirst.com 416-924-6269

Mark Braun Executive Vice-President CanFirst Capital Management mbraun@canfirst.com 416-924-8993

This investment summary is for exclusive use of the intended recipient and is not to be shown or given to any person other than the intended recipient except to any employee, agent or representative directly concerned with the recipient's review of the CIPREF documents who agrees to be bound by this paragraph. This investment summary is in a presentation format and therefore is limited in its scope and not meant to provide comprehensive descriptions of the topics mentioned herein. As a result, this presentation should not be relied upon to make an investment in CIPREF. Such decision should only be made after review of the limited partnership agreement for CIPREF and other legal documentation, which materials will supersede the information contained herein. Past or targeted performance detailed in this presentation is not necessarily indicative of future results, and there can be no assurance that CIPREF will achieve comparable results, that targeted returns will be met or that CIPREF will be able to implement its strategy or achieve its investment objectives. Reference is made to the Risk Factors set out in the CIPREF April 2024 Investment Summary, which are incorporated herein by this reference.